


## Precisely for you.

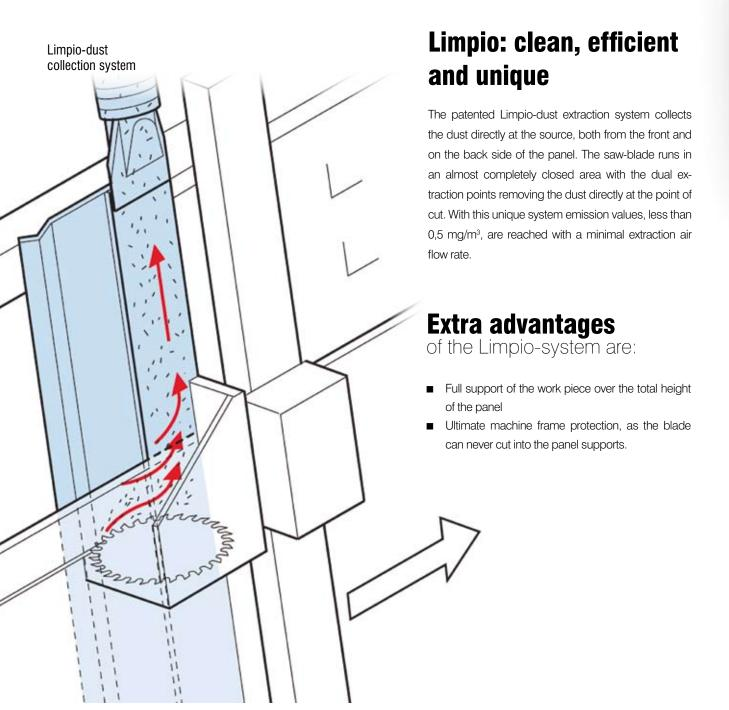





064\_09006\_folderlijn\_DS\_Defl.indd 3 19-03-2010 09:55:15

### ...also for plastic and aluminum

The DS models are equipped with all the functions needed for professional use when also working with plastic and aluminium panels. In addition to these functions there is a wide choice of accessories, including a scoring unit and a V-grooving attachment.



064\_09006\_folderlijn\_DS\_Def!.indd 4 19-03-2010 09:55:19





### **Two versions**

The Limpio system can be supplied in two versions. The picture below is an example of a DS with a full Limpio dust tray. A moving back support grid is superfluous as the Limpio dust tray protects the full rear side of the machine against any accidental damage caused by cutting into it with the saw blade.

A combination of the two systems is the semi Limpio version (see top picture), where the Limpio dust tray is limited to above the mid-fence. This means that the saw beam is always free for horizontal movement and is not limited by the prominent position of the mid fence. Therefore cutting strips horizontally on the mid fence is easy and virtually dust free.

064\_09006\_folderlijn\_DS\_Deft.indd 5 19-03-2010 09:55:23

### **Measuring stop**

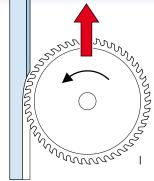
with optional extension

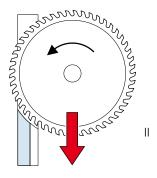


The robust flip stop (with fine adjustment) on a 30 mm diameter solid guidance shaft, can be equipped with a square stop-extension providing additional panel support.

# **Double cut scoring**

Scoring is not only possible with the TWIN III scoring unit, but also with the main blade. With doublecut scoring, the top layer of the panel is scored with a reduced saw blade plunge while positioning the head for the main cut (I). Then, the saw blade is plunged fully into the panel and the cut is completed (II).





### **V-Grooving**

This option includes tracking rollers and a V-grooving disc and enables the processing of aluminium sandwich panels and plastic panels like Corian.


The grooving discs are available for V-shaped grooving of 90° or 135° and U-shaped grooving of 10 or 15 mm. The tracking-unit uses four

enlarged bearing rollers with fine adjustment, providing very accurate depth adjustment.



### **Repeat stop for strips**

Cutting a panel horizontally into strips of the same width is easy with the adjustable repeat stop with track bearing.



# Double bearing bottom rollers

As an option, it is possible equip the machine with double bearing aluminium bottom rollers. These are always combined with a pneumatic panel clamp to hold the panels while cutting.

064\_09006\_folderlijn\_DS\_Def!.indd 19-03-2010 09:55:25

### **End stop**



As with the bottom beam, the heavy duty mid fence has an end stop. This prevents the slipping of the panel when cutting horizontally.



The bottom beam can be supplied with pneumatic lifting rollers. This makes it easy to move heavy material and prevents any damage to the machine and operator.

### **Guidance's**

The Elcon DS is supplied with a hardened steel shaft for the horizontal guidance. This provides an almost friction free course of the saw beam.





### **Digital read-out**

The cutting height and length can be read electronically. This feature also enables the resetting of the display after cutting the top side of a panel, the nett width of the strip can then be read easily and accurately.

#### **Frame**

A fully self-supporting construction with torsion-rigid carrying modules is the basis for the steel length guidance shaft. The tension free guidance ruler guarantees an accuracy within 0,1 mm/m. The hardened steel bar ensures a very long life.



064\_09006\_folderlijn\_DS\_Defl.indd 1 19-03-2010 09:55:06

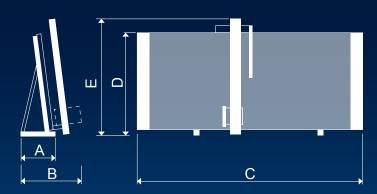
### DS DSX Advance Advance<sup>2</sup> Quadra

Technical data	155	185	215
Maximum cutting length	3300	3300/4300	4300/5300
Maximum cutting height (hor)	1510	1810	2100
Maximum cutting height (vert)	1550	1850	2150
Maximum depth of cut		55 mm	
Motor (S6)		3 kW	
Speed		5100 rpm	
Diameter saw-blade		250 mm	
Electric supply	4	00V/3ph/50H	Z
Air requirements	dep	ending on opt	ions
Extraction flow rate	>1	000 m³/h, 20	m/s

Family features across the Elcon range	Family	features acro	ss the Elcon	range
--	--------	---------------	--------------	-------

- Unique long life guidance for saw beam
- Super silent motor housing with insulation
- Safety: CE tested, Micro switch security, "Tilt" switch
- Precision: 0,1 mm/m (DIN 875/1)
- Construction: robust modular welded frame, heavy cast iron flip stop, on solid steel axis

Standard Accessories
Repeat stop for strip cutting
Double cut scoring with main blade
Programming rail for repetitive sizes
Mid fence in 3 parts with integrated end stop
Panel entry rollers
Panel tilting/placing guidance
Extra support strips for smaller pieces
Double secured fine adjustable flip stop
Package with CD-ROM, user guide,
tooling and Internet support access
Clipboard for cutting lists
Fixed bottom blocks for stable panel support
Integrated guidance rail cleaners
Indestructible double chain guidance for saw unit
Electromagnetic brake on saw motor



Dimensions (mm) and weight	155	185	215
A	945	945	945
В	1450	1450	1450
С	4510	4510	5510
D	1980	2280	2580
E	2300	2600	2900
Weight in kgs	700	745	865

When cutting horizontally at the highest position: +160 mm. Extra space to the right: +300 mm.

Special sizes on request.

#### Features of the DS

- Integrated operating handles at two heights
- Possibility for cutting out rectangles

V-grooving router for Alu-bond materials

■ Easy access to saw blade

**Optional Accessories** 

■ Fault diagnostics

Automatically moving	rear support frame
Square stop extension	1
Digital read-outs (hor	izontal and/ or vertical)
Double bearing bottor	m rollers, with pneumatic panel clamp
Extra pneumatic pane	l clamp
Pneumatic midfence	
Pneumatic lifting trans	sport rollers
Patented Limpio doub	ole sided dust collection system,
emission less than 0,	5 mg/m³
TWIN scoring unit	
Filling-in piece for flip	stop compartment
Electronic positioning	module for vertical cutting
4 kW (S6) motor	
Saw motor with 2 spe	eds
Infinitely variable spee	ed control for saw motor
Lubrication system fo	r solid aluminium

Elcon is continuously working on development and perfecting its product range, which may result in changes to product specifications without prior notice

PO Box 72 2450 AB Leimuiden The Netherlands Waaier 2 2451 W Leimuiden The Netherlands



**T** +31 (0) 172 50 88 91 **F** +31 (0) 172 50 78 92 **E** info@elcon.nl **www.elcon.nl**